# |User Guide



Where the money goes?

Other -

Economic affairs

Education

Defens

Public order and safey

Social protect

General public ser

Where the money comes from?

Revenue

24,117


Inheritance tax Taxes on International Trade


Value added tax

Administrative Fees and Charges

Transfers from public institutions

exes on income, profits and capital gains







unicef@

low public money is collected and distributed is one of the most pressing political and economic questions of our time.

The Lebanon Critizm Budget Dushboard is an initiative of the <u>institut des Finances Baul Fulvitum</u> and the budget directorate at the Directorate General of Finance to improve budget transparency and accessibility and to increase the value of budgetary and theal information. It is note of several tools that and no max avances and bud engegement on budget matters pronote budget transparency and pare the way for informed citizm participation. It rrently provides both current budget data and comparative trends for the period 2017-2020.

The Lebanon Citizen Budget Dashboard was developed with the initial support of UNICEE, under the project "Enhancing Budget Transparency, Accountability and Inclusiveness in Lebanon". For more information about the Lebanon Citizen Budget, <u>read our brief.</u>

6

2017 - 2020 Data



Agriculture

100.00

13.25%

3379.81

Military defense and Police Services



Ð

0.12%

31.42

Protection and promotion

of women's rights

0.004%

0.96







Distribution and Trade

0.12%

30.56







## Lebanon Citizen Budget | About us

The <u>Lebanon Citizen Budget</u> is an initiative of the <u>Institut des</u> <u>Finances Basil Fuleihan</u> and the budget directorate at the Directorate General of Finance to improve budget transparency and accessibility and to increase the value of budgetary and fiscal information, making it easy to find and re-use by everyone.


It was developed with the initial support of <u>UNICEF</u>, under the project "<u>Enhancing Budget Transparency</u>, <u>Accountability and</u> <u>Inclusiveness in Lebanon</u>".

The <u>Lebanon Citizen Budget</u> harvests the metadata from the <u>Lebanese Ministry of Finance</u>, and in particular from the official Budget Law, the Public Finance Monitor Reports published on the Ministry's <u>website</u> and the unaudited spending data provided by the Ministry.

It helps you navigate the data through a series of questions that shed the light on the Government's revenues and main spending categories. Whether you want to know more about the various sources of revenues, or about the wage bill, debt costs, public investment and off-budget expenditures, or want to identify the main functions of spending, you can check the reports and roll over the visuals to get more information. Insights were also included to help you better understand some of the figures, indicators and trends.

Data is provided in LBP.

# Why Power BI?



The Lebanon citizen budget dashboard was developed on Power BI.

**Power BI** is a business analytics solution that lets you visualize your data and share insights across your organization or embed them in your app or website. It connects hundreds of data sources and **bring your data to life** with live dashboards and reports.

**Data is imported and pre-loaded into Power BI cache.** It allows you to take advantage of its high-performance query engine and to instantly filter data.

For more information, you can check <u>Driving a data culture: from</u> insight to action.

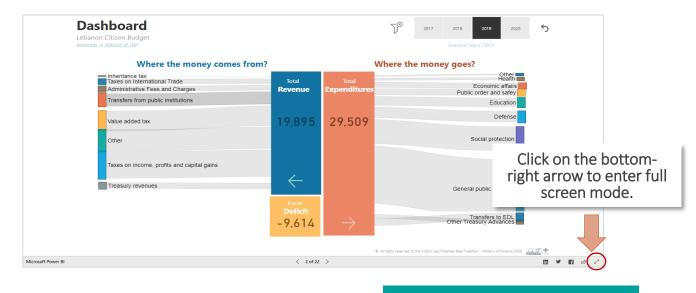
# Content

- 1. Enter and Exit Full Screen
- 2. <u>Share a link</u>
- 3. Navigate Dashboard pages
- 4. Focus mode and back to report
- 5. Year Slicer, Reset Filter and Back to home page
- 6. Cross-highlighting
- 7. Show as Table
- 8. <u>Drilldown</u>
- 9. <u>Sorting</u>
- 10. Decomposition Tree
- 11.Get more information
- 12. Frequent asked questions

# Get started

How to Navigate and Use the platform

#### 1 Enter and Exit full screen



Press "Esc" to exit full screen

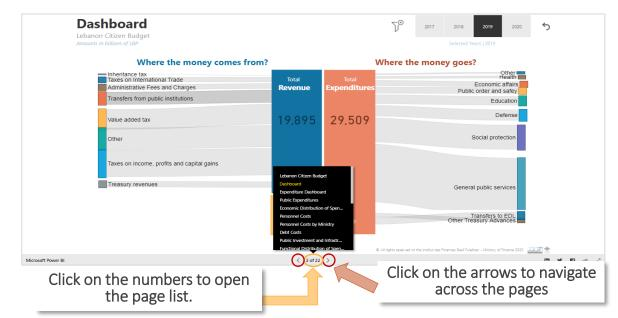
#### 2 Share a link

Dashboard Lebanon Citizen Budget Amounts in billions of LBP			∑ <sup>©</sup> 2017 2018 2019 2020 5 Selected Years ( 2019			
Where the money comes from?			Where the money goes?			
Inheritance tax Taxes on International Trade Administrative Fees and Charges Transfers from public institutions	<sup>Total</sup> Revenue	Total Expenditures	Other Economic affairs Public order and safey Education			
Value added tax	19,895	29,509	Defense Social protection			
Taxes on income, profits and capital gains		$\rightarrow$	Click on the bottom-			
Treasury revenues	Fiscal Deficit - 9,614		General public Share and copy the link			
			Transfers to EDL Other Treasury Advances			
Nicrosoft Power 81	< 2 of 22		Al rights reserved to the Institut des Finances Basil Fuldehan - Ministry of Finances 2000			

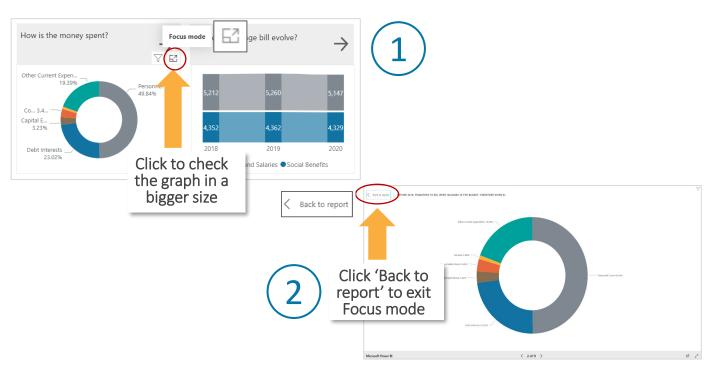


If you share the link in the browser bar you will share the whole report

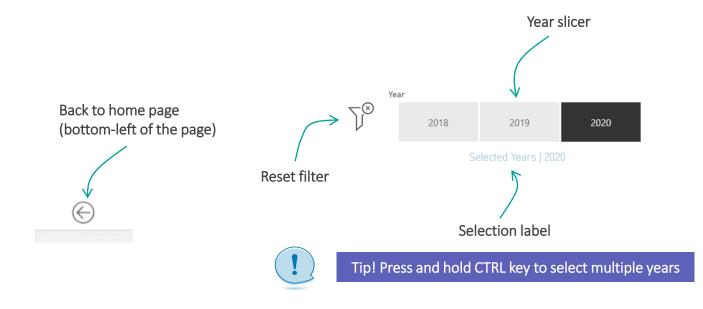
#### 3 Navigate Dashboard Pages



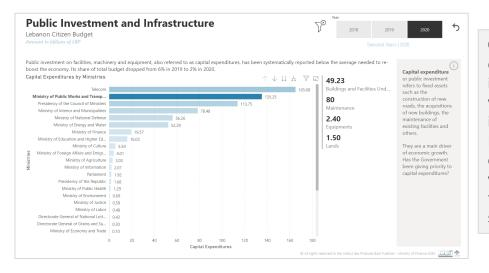
#### 4 Focus mode and Back to report



#### 5 Year slicer, Reset filter and Back to home page



#### 6 Cross-highlighting

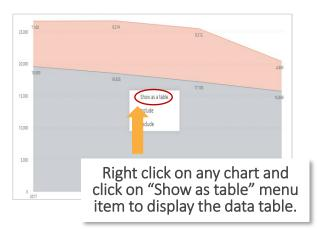


**Cross-highlighting** is one of the default setting for visual interactions. In Power BI all visuals on a report page are interconnected by default. If you select a data point on one of the visuals, all the other visuals on the page that contain that data change, based on that selection.



Tip! Press and hold 'CTRL' key to select multiple chart elements

## 7 Show as table





### 8 Drilldown

Hover over a visual!

If you see a combination of these drill controls at the top, your visual has a hierarchy.





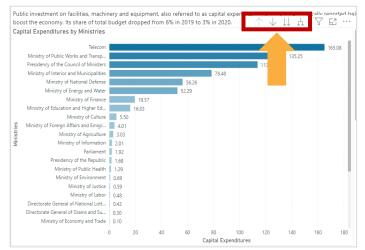
Drill down all fields at once



Expand all fields at once (Not recommended)



Drill down one field and then click on any category to check the details

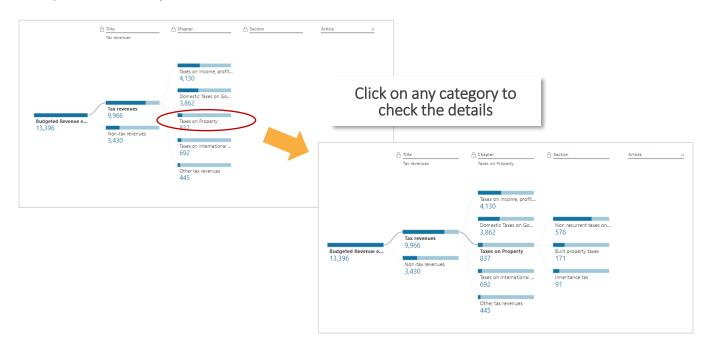


## 9 Sorting

# Click on the small arrow in any column of any table and sort your data (ascendant / descendent)

Title	Amounts	Amount %	YoY %	Consumable Goods	Services	Wage bill	Social Benefits	Capital Expenditure	Other Expenditures
Common expenses	11,293	44.28%	2.45%	0.00	0.00	0.00	2,981.00	0.00	8,312.00
Ministry of National Defense	2,906	11.39%	9.16%	308.51	22.35	2,017.15	484.03	57.14	16.62
+ Telecom	2,276	8.92%	-15.73%	7.65	0.34	229.39	2.71	125.31	1,910.23
Ministry of Education and Higher Education	2,085	8.18%	-0.30%	3.18	36.11	1,740.04	54.45	24.52	226.99
Ministry of Interior and Municipalities	1,637	6.42%	-1.96%	136.62	18.32	1,040.58	302.42	76.65	62.89
Presidency of the Council of Ministers	1,027	4.03%	-32.60%	18.03	14.67	194.96	342.91	383.81	72.54
Ministry of Public Health	743	2.91%	1.91%	170.88	1.74	36.89	0.86	1.77	530.64
+ Ministry of Finance	641	2.51%	-11.89%	11.88	49.59	154.91	21.88	197.54	205.01
Budget reserve	624	2.45%	-26.08%	0.00	1.00	37.00	135.00	0.00	451.44
<ul> <li>Ministry of Energy and Water</li> </ul>	395	1.55%	0.62%	1.13	0.85	13.97	0.20	362.75	16.53
Ministry of Public Works and Transportation	390	1.53%	-11.85%	9.94	3.45	56.80	0.86	316.85	1.66
Ministry of Labor	365	1.43%	-6.27%	0.47	1.33	10.13	0.19	0.72	352.00
Ministry of Social Affairs	335	1.31%	47.08%	1.96	0.43	6.86	0.13	0.11	325.87
<ul> <li>Ministry of Foreign Affairs and Emigrants</li> </ul>	178	0.70%	-0.88%	6.70	42.90	102.49	1.40	6.42	17.67
+ Ministry of Justice	114	0.45%	-1.88%	3.14	4.55	88.52	13.22	1.05	3.98
Directorate General of National Lotteny     Total	25,505	0 36%	-4.54%	732.44	9.26 236.43	0.76 5,930.62	0.21 4,361.61	1.42	81.20 <b>12,660.23</b>

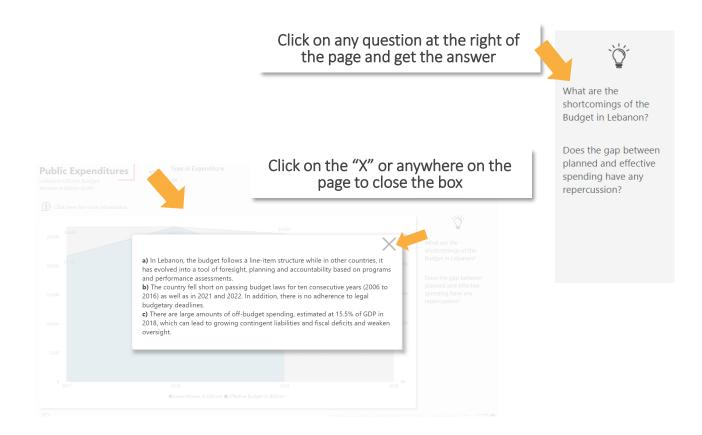
#### **10** Decomposition tree



#### 11 Get more information



#### 12 | Frequently asked questions



Was this quick guide useful? Did it help you navigate easily the dashboards and understand the data?

As we continuously look to improve our work, do not hesitate to share with us your <u>feedback</u>!

And follow us on:



- n Institut des Finances Basil Fuleihan
- F <u>IOFLebanon</u>



- <u>IOFLebanon</u>
- - **InstituteOfFinance**

# Leave us your Feedback

