

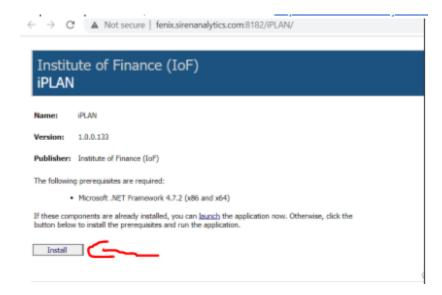
## **USERS' INSTALLATION GUIDE**

**IPLAN APPLICATION** 





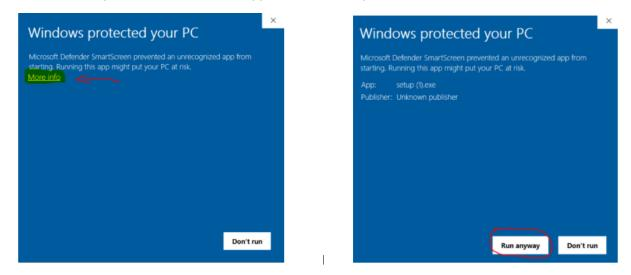
When you click on the link, you will see this page.



Please click on the install button; you will see the setup.exe downloaded.



Click on the setup.exe. This window will appear as windows protection.




You should click on More info and then on Run anyway.

## After that you will get this window, you click on Install



After the installation, please do again the More info and Run anyway to trust the source.

You will see the icon of IPLAN on your desktop, click it and we are done :)



As for the updates, every time a new version is deployed, you will be notified when you double click and open the app; the auto updates will get you the latest version on your PC without doing any further action.

Thank you